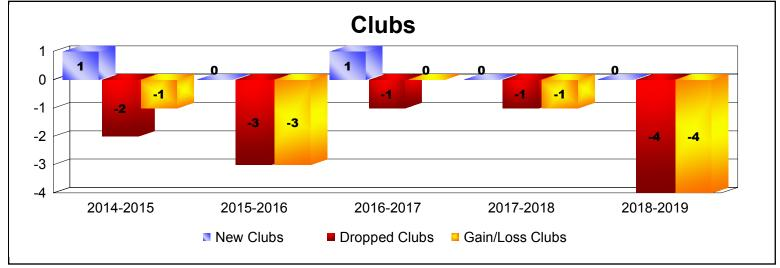
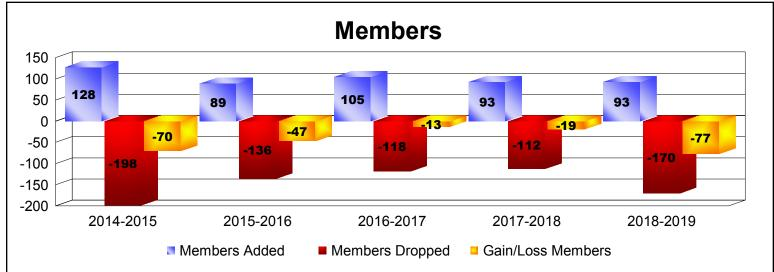
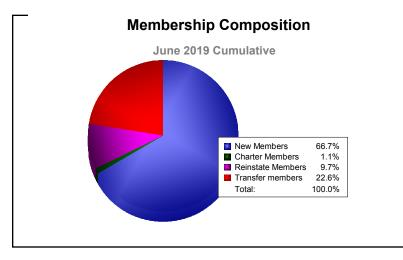
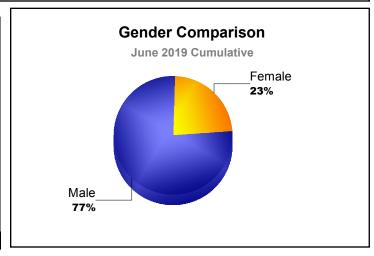
District 103IE As of June 2019 Cumulative

Year	New Clubs	Dropped Clubs	Gain/ Loss Clubs	New Members	Charter Members	Reinstate Members	Transfer Members	Total Member Added	Total Members Dropped	Gain/ Loss Members
2014-2015	1	-2	-1	81	20	12	15	128	-198	-70
2015-2016	0	-3	-3	68	1	3	17	89	-136	-47
2016-2017	1	-1	0	69	21	2	13	105	-118	-13
2017-2018	0	-1	-1	72	0	8	13	93	-112	-19
2018-2019	0	-4	-4	62	1	9	21	93	-170	-77
Average	0	-2	-2	70	9	7	16	102	-147	-45









MBR0065 Page 1 of 1 10/3/2019 3:07:56PM